



Coating Equipment for Automotive Applications



Start to Finish Solutions



PRIMER / SEALER

**BASE COAT
PREMIUM**

**CLEAR COAT
PREMIUM**

**TOUCH-UP
SPOT REPAIR**


CUSTOM GRAPHICS
iwata

With so many ANEST IWATA spray guns to choose from,
how do you know what to use?

Any one of our spray guns can be used from start to finish or general purpose use. However, ANEST IWATA specifically designs each spray gun to excel with specific coatings in mind because having the right tool for the job can equal huge savings.

Whether you're spraying primer/sealer, base coat, clear coat, water-based or solvent-based materials, ANEST IWATA's start to finish solutions will help your productivity — saving you time and money.

Where Passion, Innovation, and Creativity Meet.



#TeamIwata

FEATURED PRODUCTS FROM ANEST IWATA

SERIES2



Scan for Paint
Recommendations

LS400 SERIES2 BASE

The ANEST IWATA LS-400 Series 2 Base is a premium HVLP spray gun featuring optimized, uniform coarse atomization — perfect for solvent or waterborne base coat applications with a variety of nozzles, giving it the ability to perform in all climates and conditions.

Optimized, uniform coarse atomization
for standard/waterborne first gen base coats.



SERIES2
EXCLUSIVE SPLIT
NOZZLE 2.0

WS400 SERIES2 BASE

The compliant ANEST IWATA WS-400 Series 2 Base was designed with the future of wet-on-wet waterborne technologies in mind by delivering a faster, coarse, center wet core with optimal material control. It's offered in a variety of configurations allowing you to match your spray gun to your specific product line and environment.

Fast, coarse, center wet atomization
for second gen waterborne technologies
that require wet-on-wet applications.



SERIES2
EXCLUSIVE SPLIT
NOZZLE 2.0

WS400 SERIES2 CLEAR

The compliant ANEST IWATA WS-400 Series 2 Clear is the new standard for clear coat perfection with its fast, high-delivery fine atomization. This spray gun makes achieving anything from an OEM finish to a perfect glass-like finish easy while saving materials, time, and energy.

Fast, high-delivery fine atomization for clear coats.



SERIES2
EXCLUSIVE SPLIT
NOZZLE 2.0

FEATURED PRODUCTS FROM ANEST IWATA



FFS FAST FLOW SYSTEM™

**Measure, mix, filter, spray and store all in one container.
There's no need for multiple cups or messy clean-up.**

The ANEST IWATA Fast Flow System Sealed Spray Cup gives you an enhanced painting experience. Engineered for effortless use and material savings, the FFS Cup offers quick, easy paint preparation and clean-up, saving you money, time and materials.

The FFS Spray Cup features a wider lid opening, allowing for a smooth fast flow of material.

The durable, reinforced liner minimizes the risk of puncturing while mixing and ensures a tight fit to prevent leaking while spraying.

The stable storage plug allows you to invert your cup when temporarily storing your paint to ensure the filter remains moist, preserving the quality of your paint and minimizing waste.

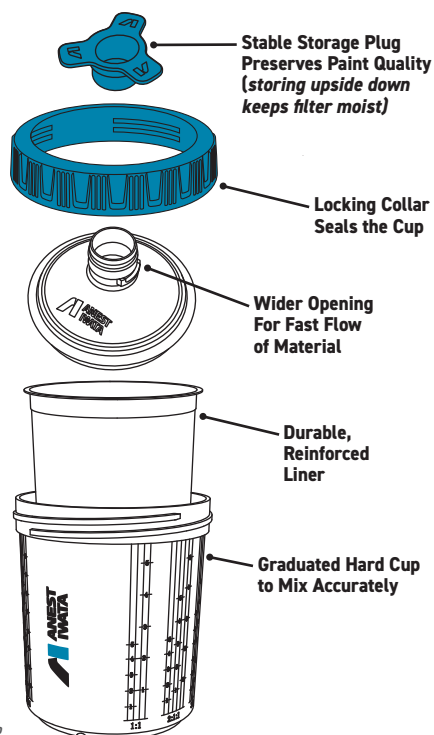


Scan for
FFS Adapter
Information

27501 400ml/13oz, 125µ ANEST IWATA FFS Sealed Spray Cup Kit
27502 650ml/22oz, 125µ ANEST IWATA FFS Sealed Spray Cup Kit
27503 650ml/22oz, 200µ ANEST IWATA FFS Sealed Spray Cup Kit
27504 850ml/29oz, 125µ ANEST IWATA FFS Sealed Spray Cup Kit
27520 I-10 FFS Adapter for ANEST IWATA Spray Guns
27530 I-12 FFS Adapter for ANEST IWATA LPH-400/W-400
27540 I-13 FFS Adapter for ANEST IWATA LPH-80

ANEST IWATA FFS Sealed Spray Cup Kit Includes:

20 Storage Plugs, 1 Locking Collar, 50 Lids with Filters, 50 Liners, 1 Hard Cup



PRIMER/SEALER

W-400-LV-WBX

NORTH AMERICAN EXCLUSIVE



The W-400-LV-WBX was developed specifically with a high-end, flawlessly finished primer/sealer coat in mind. The WBX operates at low air pressure while maintaining a wide fan pattern and excellent transfer efficiency, translating to less rework, which saves you time, materials, and ultimately money.

BASE COAT / CLEAR COAT

LPH-400-LV



The LPH-400-LV (silver cap) features fine atomization which is perfect for clear coat and single stage paints. It also sprays a variety of different base coats. This gun is perfect for the entry-level painter as well as the seasoned automotive refinisher.

AIR GUNSA AZ3 HTE-S IMPACT



The HVLP AZ3 HTE-S IMPACT is for anyone looking to achieve a great finish at an affordable price. This entry-level spray gun is offered in a variety of nozzle size configurations.

BASE COAT/GENERAL

LPH-400-LVX



The LPH-400-LVX (orange cap) is perfect for the entry-level painter as well as the seasoned automotive refinisher. It is one of our most versatile offerings. The LPH-400-LVX takes on almost any solid, metallic, or pearl and delivers perfection every time.

W-400-LV



The W-400-LV is a great choice for clear coat and single stage coatings. This conventional (non-HVLP) spray gun is EPA Compliant for those who want the best of both worlds in terms of great transfer efficiency and superior atomization.

TOUCH-UP/SPOT REPAIR

LPH-300



This compact, lightweight HVLP spray gun is a great choice for medium and small repairs in-house and on-site spot repair. The combination of excellent transfer efficiency and fine atomization also make it a great choice for sealer.

WBX SPRAY GUN KITS



9278

Featuring the North American exclusive W-400-LV-WBX spray gun, the WBX kit offers versatility and ANEST IWATA's proven Split Nozzle Technology. The WBX gives users a fast, smooth, even, flat finish.

Blue Kit (9278) Includes:
W-400-LV-WBX 1.3 Gravity Compliant Spray Gun, 1.5 Nozzle (use with 1.3 needle), 1.2 Nozzle Needle Set, 700 ml Aluminum Gravity Cup, Air Regulator, Spray Gun Lubricant, Brush, Wrench

Red Kit (9279) Includes:
W-400-LV-WBX 1.8 Gravity Compliant Spray Gun, 1.5 Nozzle Needle Set, 1.3 Nozzle Needle Set, 700 ml Aluminum Gravity Cup, Air Regulator, Spray Gun Lubricant, Brush, Wrench



9279

TOUCH-UP/SPOT REPAIR/ CUSTOM GRAPHICS

LPH-80 COMPACT HVLP



The LPH-80 is an extremely versatile compact spray gun that features low material usage, very fine atomization, and low air pressure consumption. Perfect for touch-up and small surface area work.


FLEET APPLICATIONS

AZ1-HVLP CONCEPT Pressure



The AZ1-HVLP CONCEPT pressure gun is part of our Air Guns line. It's an excellent entry level choice for fleet applications. This versatile gun offers a range of air caps that deliver a long flat pattern even when spraying heavy coatings.

WIDER 1-2-1L-2L



WIDER models are an upgrade in design, styling, and technology from ANEST IWATA. The WIDER gun design produces consistent, repeatable results. With easy maintenance and intuitive quick adjustments, you'll save time and save money.

PRESSURE POTS & PUMPS

We offer a variety of pressure pots and pumps for any of your fleet application needs.



DPS Double Diaphragm Pumps



PC18-D



PET-10

GET THE GEAR!

TEAMIWATA.COM



Our exclusive web store is your one-stop destination for premium team merchandise, including clothing, tools, accessories, stickers, and more. Dive into our collection and show your support for ANEST IWATA in style. Visit teamiwata.com and explore the finest gear and goodies that celebrate our brand's excellence!

ACCESSORIES

ANEST IWATA SPRAY GUN CABINET



PG-1A

This cabinet comes with a variety of spray gun holders to suit your different Anest Iwata spray gun needs. It can house up to 24 spray guns and has storage space for your accessories. This premium cabinet is made from high-quality steel with a powder-coated finish and features a digital lock and keyed entry to keep all of your equipment safe and secure.

20 x 30 x 12 inches, wall mount

ANEST IWATA MULTI SPRAYER



AIUS50300

Works with 200+ chemicals including acetones, lacquer thinners, pre-cleans and more! Whether it's solvent or water-based chemicals, the Anest Iwata Multi Sprayer will handle your shop's most aggressive chemicals. It's combination of durable technical plastics and strong steel cylinder pump rod makes this sprayer less likely to deteriorate and contaminate paint surfaces.

*Not for use with acid-based products.

MICRO-FABRIC SPRAY SUIT



The Anest Iwata Premium Micro-Fabric Spray Suit by FBS ProPlus Gard is so comfortable you'll forget it's on. Micro coated material to provide a barrier against solvent and dust particles, yet lightweight and breathable for those hot summer days. This spray suit provides anti-static, chemical protection and is well suited for work in paint shops, chemical industries, and many other related fields.

AIUS60501 M Body Height: 5'6"- 5'9"
AIUS60502 L Body Height: 5'9"- 6'0"
AIUS60503 XL Body Height: 6'0"- 6'2"
AIUS60504 XXL Body Height: 6'2"- 6'4"

MK-5 MAINTENANCE KIT



2950

Keep your spray guns in tip top shape with the ANEST IWATA Maintenance Kit. It offers a variety of indispensable tools when it comes to cleaning and maintaining your spray guns.

IWATA AIRBRUSHES

IWATA CUSTOM MICRON TAKUMI



Iwata Custom Micron Takumi Side Feed Airbrush has all the spray attributes of Iwata Custom Micron airbrushes. In addition, this side feed model also includes a redesigned, compact body style for improved control and balance. This, combined with a new gravity assisted side feed cup improves paint flow, making Takumi remarkably responsive for extreme detail spraying.

IWATA ECLIPSE CS



When it comes to versatility, the Eclipse series will never meet its match. The difference is the unique high flow nozzle which shoots metallics, pearls, and premixed acrylics as easily as thinned solvents and candies. Suited to almost any project, it is easy to see why the Eclipse CS is the workhorse airbrush of the industry's top painters.

NEO FOR IWATA CN



The NEO for Iwata is a perfect choice for the beginning or professional automotive artist looking for easy, effortless coverage. Designed for spraying at a fine to medium scale, this airbrush performs well at low air pressures and the removable cup makes for easy maintenance and cleaning.

IWATA HP-TH2



The perfect bridge between an airbrush and mini spray gun in both capability and performance. The TH2's unique H6 head system easily atomizes a wide variety of spray medium including candy blends and metallic paint. Round-pattern and fan-pattern air caps give you options for covering large areas quickly and when combined with the built-in Micro Air Control (MAC) Valve, produce an unmatched range of spray patterns and effects.

iwata

Iwata is the airbrush brand and is represented at the global headquarters of ANEST Iwata-Medea, Inc., in Portland, Oregon.
www.iwata-airbrush.com

IWATA AIR COMPRESSORS

IWATA WORKSHOP IW28S



The perfect air source when you need quiet power. Premium head components and lower RPM drive shaft deliver longer lifespan and cooler, smoother operation. That's why it lasts 3x longer than comparable models. The 2.0 HP oil-free motor produces 5.3 CFM @ 90 PSI and 6.4 CFM at 40 PSI. That's enough air for many types of pneumatic tools, two mini spray guns simultaneously, or airbrushes.

IWATA AIRBRUSH COMPRESSORS



Iwata offers a range of small, quiet compressors to run your airbrushes from your apartment, home or studio.

SPRAY GUN AND AIRBRUSH RECOMMENDATIONS

AUTOMOTIVE APPLICATION	W-400-LV-WBX	LPH-300-LV	LS-400 BASE SERIES 2	WS-400 BASE SERIES 2	LPH-400-LVX	LPH-400-LV	W-400-LV	WS-400 CLEAR SERIES 2	LPH-80	AIR GUNSA AZ3 HTE-S IMPACT	AIR GUNSA AZ3 HV-2	CUSTOM MICRON TAKUMI	ECLIPSE CS	NEO FOR IWATA CN	HP-TH2
PRIMER/SEALER	★	●			●					●	●				
UV PRIMER		●							★						
WATERBORNE BASE COAT			●	●											
SOLVENT BASE COAT	●		★		★										
SINGLE STAGE BASE COAT	●				●	●	●			●	●				
SPECIFIC BASE COATS				★	●										
CLEAR COAT	●				●	●	●	★		●	●				
TOUCH-UP/SPOT REPAIR		●							★						
CUSTOM GRAPHICS									★			●	★	●	●
GENERAL USE	●	●			●					●	●				
CERAMIC COATINGS									★						

★ Superior Performance
● Good Performance



Scan QR code to see the ANEST IWATA catalogs of coating equipment



Scan QR code to visit the Iwata website and learn more about airbrushing

#TeamIwata

